# TEL




#### Q2 FY2023 (July 1, 2022 – September 30, 2022) Financial Announcement

November 10, 2022

Agenda:

- Consolidated Financial Summary Hiroshi Kawamoto, Vice President & General Manager, Finance Unit
- Business Environment and Financial Estimates
   Toshiki Kawai, Representative Director, President & CEO



#### **Forward Looking Statements**

#### Disclaimer regarding forward-looking statements

Forward-looking statements with respect to TEL's business plan, prospects and other such information are based on information available at the time of publication. Actual performance and results may differ significantly from the business plan described here due to changes in various external and internal factors, including the economic situation, geopolitical risk, semiconductor/FPD market conditions, intensification of sales competition, safety and product quality management, intellectual property-related risks and impacts from COVID-19.

#### Processing of numbers

For the amount listed, because fractions are rounded down, there may be the cases where the total for certain account titles does not correspond to the sum of the respective figures for account titles. Percentages are calculated using full amounts, before rounding.

#### Foreign exchange risk

In principle, export sales of Tokyo Electron's mainstay semiconductor and FPD production equipment are denominated in yen. Although some sales and expenses are denominated in foreign currencies, the impact of exchange rate fluctuations on profits is negligible, unless extreme fluctuations occur.

FPD: Flat panel display








#### Q2 FY2023 Consolidated Financial Summary

November 10, 2022

Hiroshi Kawamoto Vice President & General Manager, Finance Unit



# **Financial Summary**

(Billion Yen)						
	FY2022			FY2023		
	Q2	Q3	Q4	Q1	Q2	vs. Q1 FY2023
Net sales	480.4	506.4	564.8	473.6	709.2	+49.7%
SPE	467.8	488.8	549.2	464.0	689.0	+48.5%
FPD	12.5	17.6	15.5	9.6	20.1	+109.5%
Gross profit	211.9	233.0	255.9	200.5	328.2	+63.7%
Gross profit margin	44.1%	46.0%	45.3%	42.3%	46.3%	+4.0pts
SG&A expenses	79.0	76.9	87.3	83.0	95.6	+15.2%
Operating income Operating margin	132.8 27.7%	156.0 30.8%	168.5 29.8%	117.5 24.8%	232.6 32.8%	+98.0% +8.0pts
Income before income taxes	135.0	155.5	168.1	117.6	235.2	+100.0%
Net income attributable to owners of parent	99.8	110.0	126.8	88.0	179.2	+103.5%
R&D expenses	41.1	38.5	44.1	42.1	49.1	+16.8%
Capital expenditures	14.5	17.4	14.7	18.0	17.3	-3.9%
Depreciation and amortization	8.8	9.6	10.2	9.7	9.8	+1.8%

1. In principle, export sales of Tokyo Electron's mainstay semiconductor and FPD production equipment are denominated in yen. Although some sales and expenses are denominated in foreign currencies, the impact of exchange rate fluctuations on profits is negligible, unless extreme fluctuations occur.

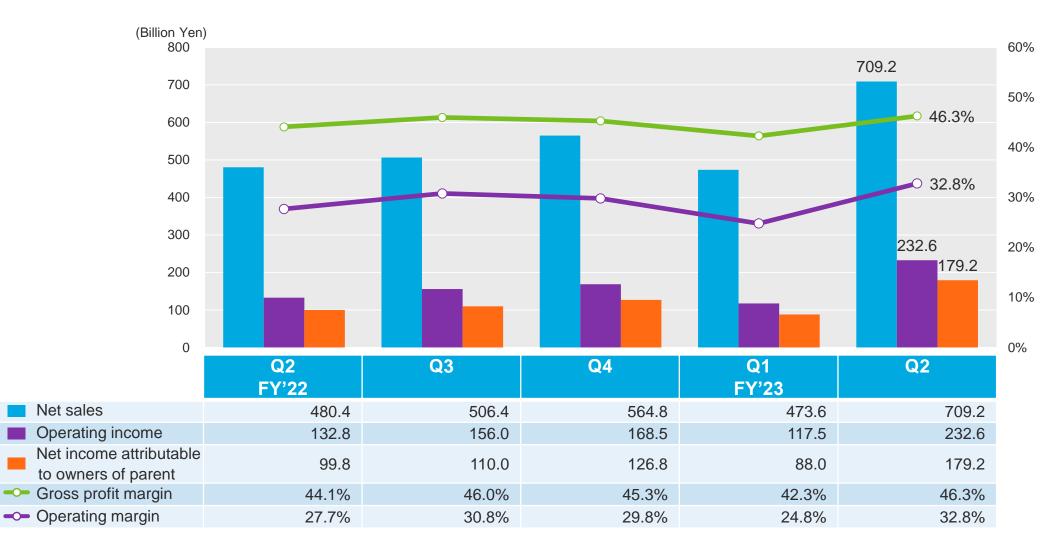
2. Profit ratios are calculated using full amounts, before rounding.

CORP IR / November 10, 2022

SPE: Semiconductor production equipment, FPD: Flat panel display production equipment



#### **Financial Performance**



5

# Financial Summary (H1)

(Billion Ye					
	FY2	022	FY2023	(Reference) FY2023 H1 estimates	
	H1	H2	H1	announced on Aug. 8	
Net sales	932.5	1,071.2	1,182.8	1,100.0	
SPE	905.7	1,038.0	1,153.0	1,070.0	
FPD	26.6	33.1	29.7	30.0	
Gross profit	422.8	488.9	528.8	495.0	
Gross profit margin	45.3%	45.6%	44.7%	45.0%	
SG&A expenses	148.2	164.3	178.6	176.0	
Operating income	274.6	324.6	350.1	319.0	
Operating margin	29.5%	30.3%	29.6%	29.0%	
Income before income taxes	273.0	323.6	352.9	319.0	
Net income attributable to	200.2	236.8	267.3	234.0	
owners of parent	200.2	200.0	20110	20110	
R&D expenses	75.5	82.7	91.3		
Capital expenditures	25.1	32.1	35.4		
Depreciation and amortization	16.7	19.9	19.6		

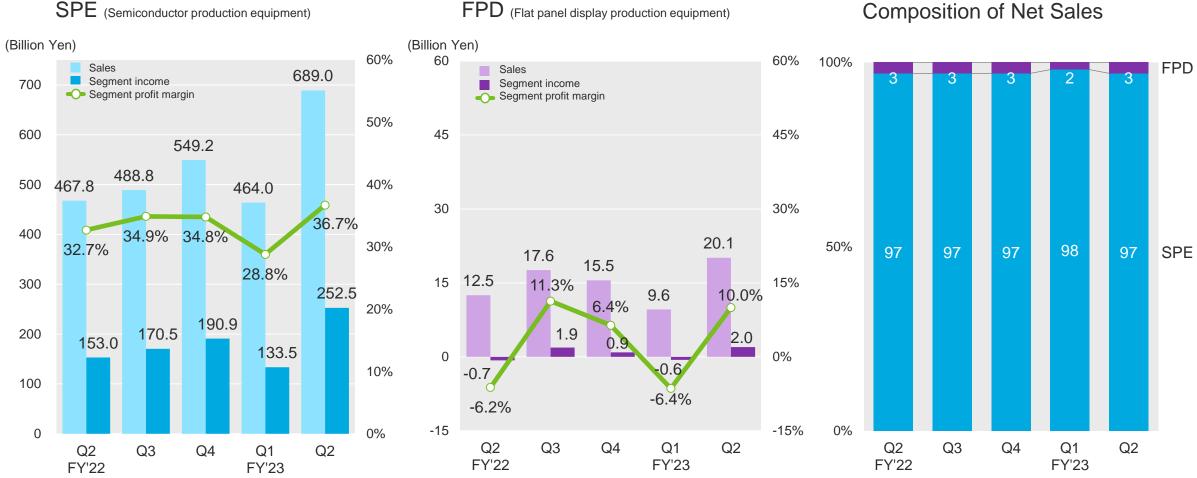
1. In principle, export sales of Tokyo Electron's mainstay semiconductor and FPD production equipment are denominated in yen. Although some sales and expenses are denominated in foreign currencies, the impact of exchange rate fluctuations on profits is negligible.

2. Profit ratios are calculated using full amounts, before rounding.



(Rillion Von)

### **Segment Information**



FPD (Flat panel display production equipment)

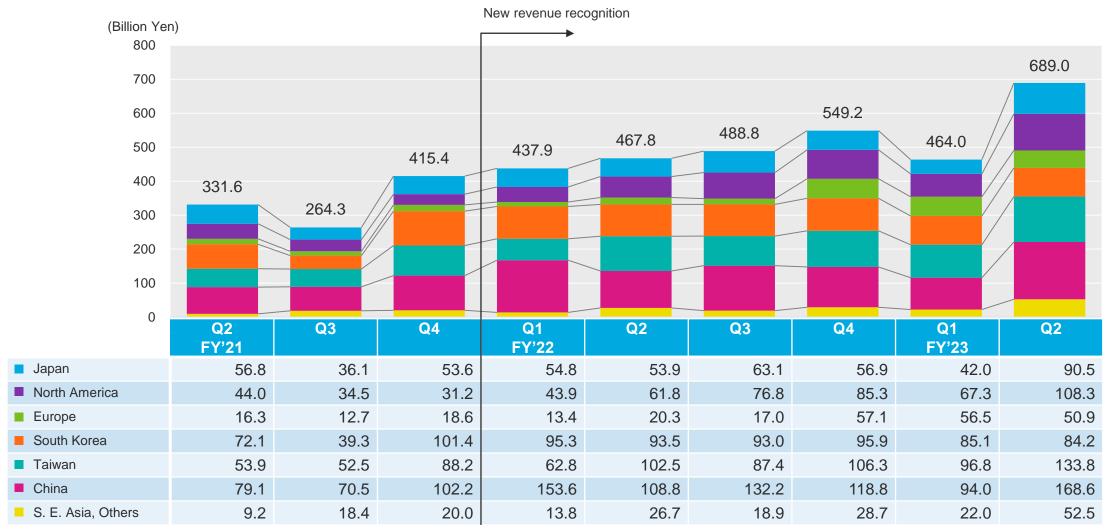
Composition of Net Sales

1. Segment income is based on income before income taxes.

2. R&D expenses such as fundamental research and element research, etc. and other general and administrative expenses are not included in the above reportable segments.

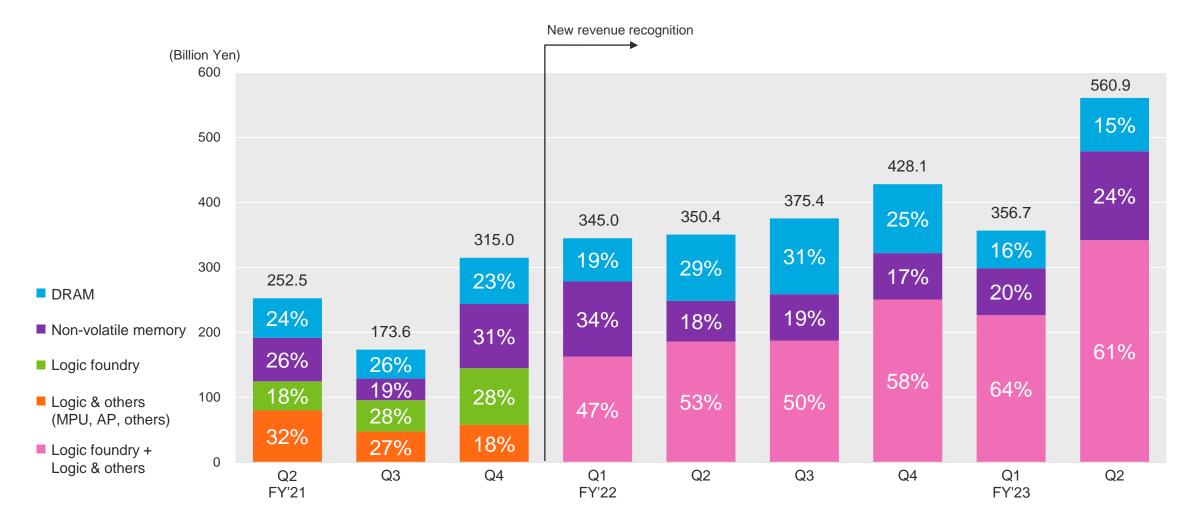
3. Composition of net sales figures is based on the sales to customers.

### SPE Division: Sales by Region

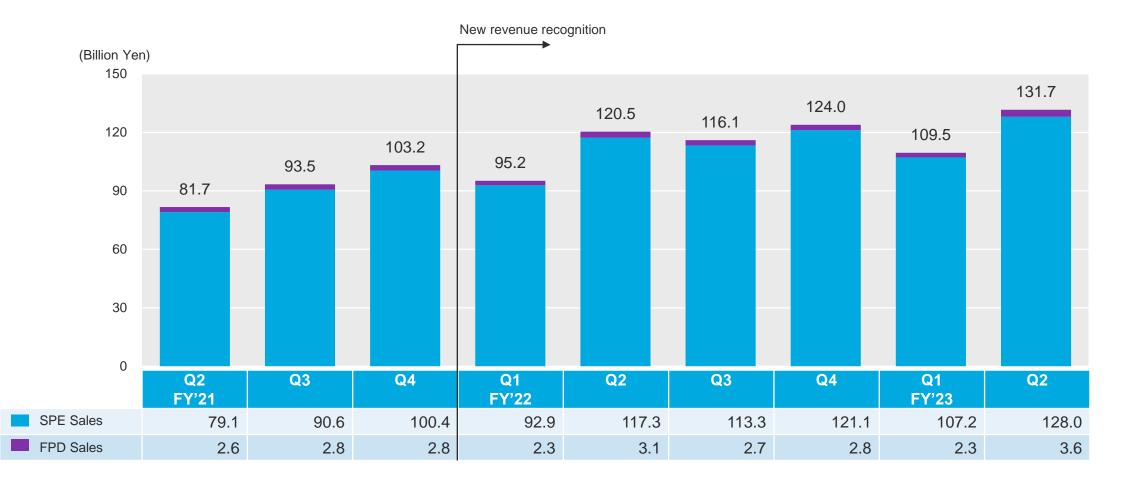


8

# SPE Division: New Equipment Sales by Application



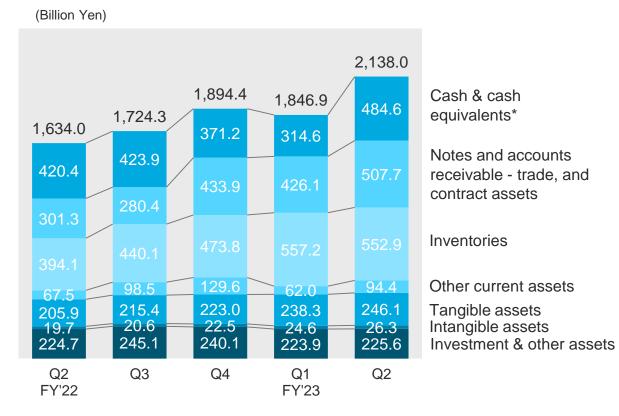
#### **Field Solutions Sales**





#### **Balance Sheet**

#### Assets



#### Liabilities & Net Assets

#### (Billion Yen)



\* Cash and cash equivalents: Cash and deposits + Short-term investments, etc. (Securities in B/S).

11



\*1 Cash flow from investing activities excludes changes in time deposits and short-term investments.

\*2 Free cash flow = cash flow from operating activities + cash flow from investing activities (excluding changes in time deposits and short-term investments).

\*3 Cash on hand includes cash and cash equivalents + time deposits and short-term investments with original maturities of more than three months.






#### **Business Environment and Financial Estimates**

November 10, 2022

Toshiki Kawai Representative Director, President & CEO



#### CY2022 Business Environment (Outlook as of November 2022)

- WFE<sup>\*1</sup> market
  - Expect to grow approx. +10% YoY.

No change to the expected medium- to long-term market growth driven by ongoing digital shift in society

- FPD production equipment market (TFT array process<sup>\*2</sup>)
  - Expect to increase slightly.

Increased investment accompanying adoption of new applications in automotive, etc., and new technologies for mobile. The transition from LCD to OLED progressing from small panels, expected to expand to large panels.

\*2 TFT array process: The processes of manufacturing the substrates with the electric circuit functions that drive displays CORP IR / November 10. 2022



<sup>\*1</sup> WFE (Wafer fab equipment): The semiconductor production process is divided into front-end production, in which circuits are formed on wafers and inspected, and back-end production, in which wafers are cut into chips, assembled and inspected again. Wafer fab equipment refers to the production equipment used in front-end production and in wafer-level packaging production.

#### FY2023 Q2 Business Progress

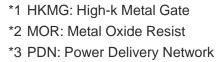
- Record-high quarterly net sales (¥709.2B) and operating margin (32.8%)
  - Significant sales growth in all products for Logic and NAND
  - Field Solutions business also saw an increase in upgrades/modifications towards memory chip scaling and multi layering
- Overcame confusion around procurement/distribution to achieve large production, shipment volumes
  - Medium-term Management Plan targets: confirmed our dynamic capabilities for responding to changes in the environment towards achieving our net sales target of ≥ ¥3 trillion.
     The strength of TEL's supply chain was again proven
- Steady progress in acquiring POR\*, driven by strategic products, and selection of new development equipment to ensure future growth

\*POR (Process of record): Certification of the adoption of equipment in customers' semiconductor production processes



#### Highlights

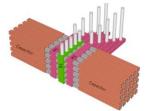
- Cleaning: Acquired POR for leading-edge logic with next generation scrubber enabling double-sided processing, and power device with cleaning process
- Deposition: Introducing demo tools; new low-resistance metal CVD targeting contact and interconnect for leading-edge logic, HKMG<sup>\*1</sup> single wafer CVD for memory, and new application/next generation hard mask PVD. Acquired POR for SiC power device with ALD
- Etch: Development progressing for new HARC etch and chemical etch for new structures
- Coater/developer: R&D for High-NA EUV MOR<sup>\*2</sup> progressing smoothly
- Wafer bonder: Acquired POR for NAND, evaluation ongoing for Backside PDN\*3
- Laser edge trimming: Multiple inquiries to reduce environment load, development ongoing
- Wafer prober: Acquired POR for NAND with new prober equipped with tester
- Integration: Collaboration began based on TEL's integration solution for DRAM











#### **FY2023 Financial Estimates**



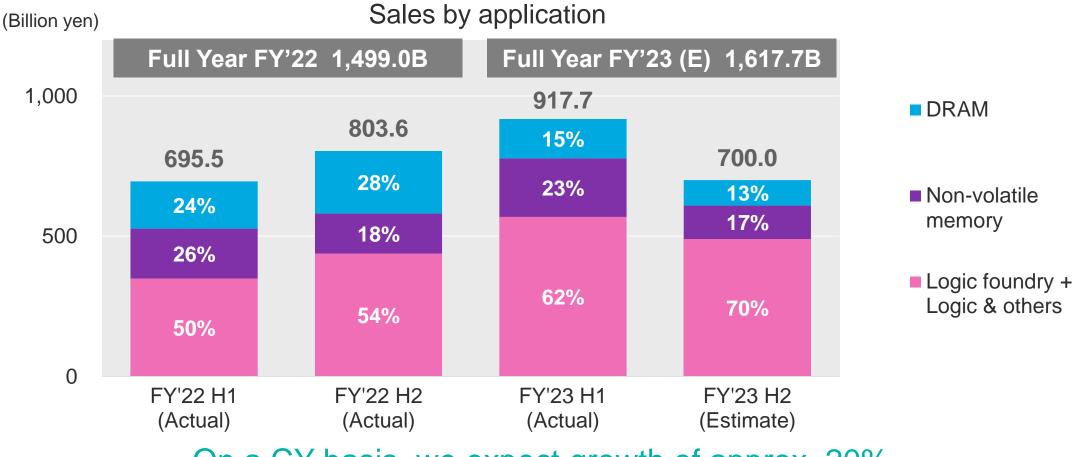
#### **FY2023 Financial Estimates**

\*Adjustments: changes from the figures announced on August 8, 2022. (Billion yen)

	FY2022	FY2023			
	Actual	Actual	New estimates		Adjustments*
	Full Year	H1	H2	Full Year	Full Year
Net sales	2,003.8	1,182.8	917.1	2,100.0	-250.0
SPE	1,943.8	1,153.0	892.9	2,046.0	-249.0
FPD	59.8	29.7	24.3	54.0	-1.0
Gross profit	911.8	528.8	381.2	910.0	-165.0
Gross profit margin	45.5%	44.7%	41.6%	43.3%	-2.4pts
SF&A expenses	312.5	178.6	185.3	364.0	+5.0
Operating income	599.2	350.1	195.8	546.0	-170.0
Operating margin	29.9%	29.6%	21.3%	26.0%	-4.5pts
Income before income taxes	596.6	352.9	196.1	549.0	-167.0
Net income attributable to owners of parent	437.0	267.3	132.6	400.0	-123.0
Net income per share (Yen)	2,807.84	1,715.27	-	2,564.93	-792.70

Revised financial estimate to reflect changes in capex plans of semiconductor manufacturers

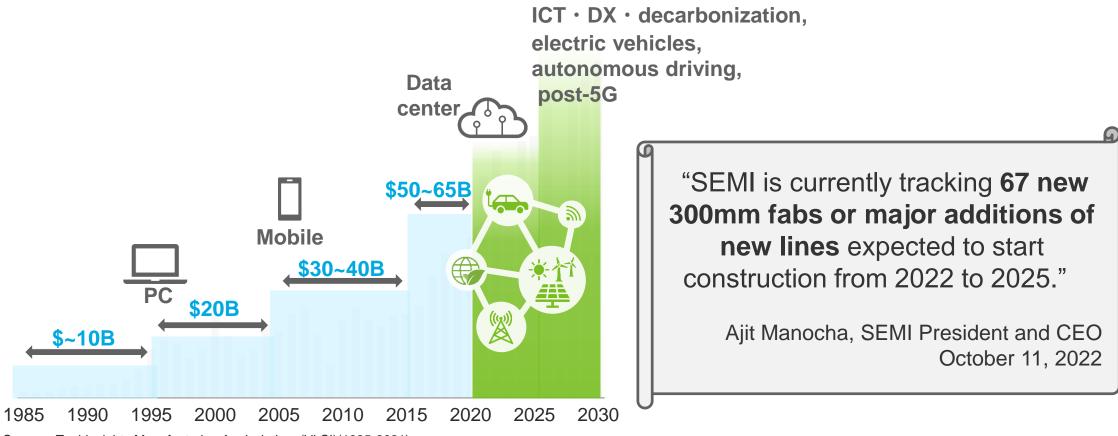
### FY2023 SPE Division New Equipment Sales Forecast



On a CY basis, we expect growth of approx. 20%. The FY base is also expected to grow by approx. 8% compared to the record high achieved in the previous fiscal year

#### Initiatives for Medium- and Long-term Growth

#### WFE Market



Source : Techinsights Manufacturing Analysis Inc. (VLSI)(1985-2021)

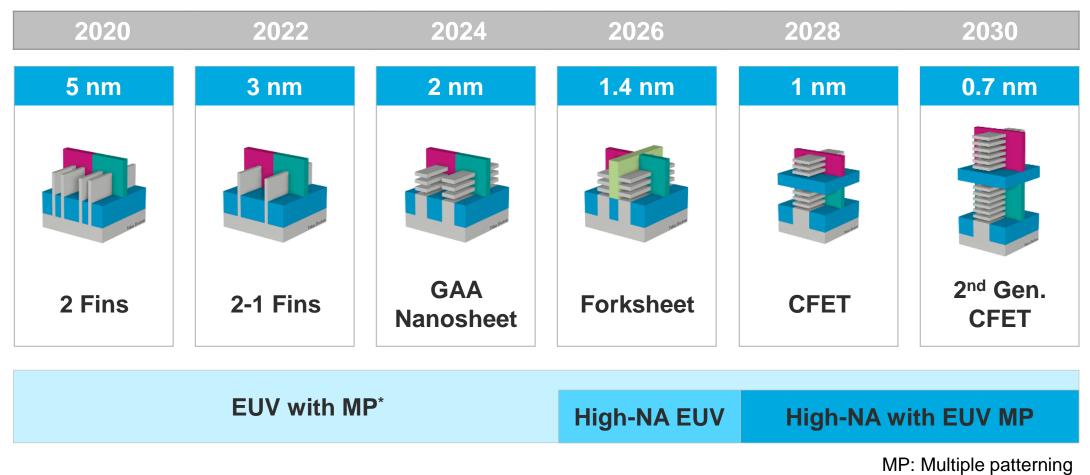
Charts/graphics created by Tokyo Electron based on Techinsights Manufacturing Analysis Inc. (VLSI).

WFE market continues to grow in the medium- to long- term




### Evolution of Logic Device Structure and EUV Lithography Technology

#### Year of HVM (20k wpm)



### Joint Development of High-NA EUV with imec and ASML

#### imec-ASML Joint High-NA EUV Research Laboratory



#### June 2021 Press Release

Tokyo Electron to Collaborate with imec-ASML Joint High NA EUV Research Laboratory

Tokyo Electron (TEL; Head Office: Minato-ku, Tokyo; President: Toshiki Kawai) announced today the company will introduce its leading-edge Coater/Developer to the imec-ASML joint high NA EUV research laboratory (joint high NA lab) in Veldhoven, the Netherlands. The equipment will be integrated inline\* with EXE:5000, ASML's next-generation high NA EUV lithography system with a 0.55 numerical aperture (NA), scheduled to be operational in 2023. By collaborating with imec and ASML, TEL will continue to pursue technological development to meet the ongoing scaling needs of its customers.

#### We are facilitating collaboration to develop leading-edge devices

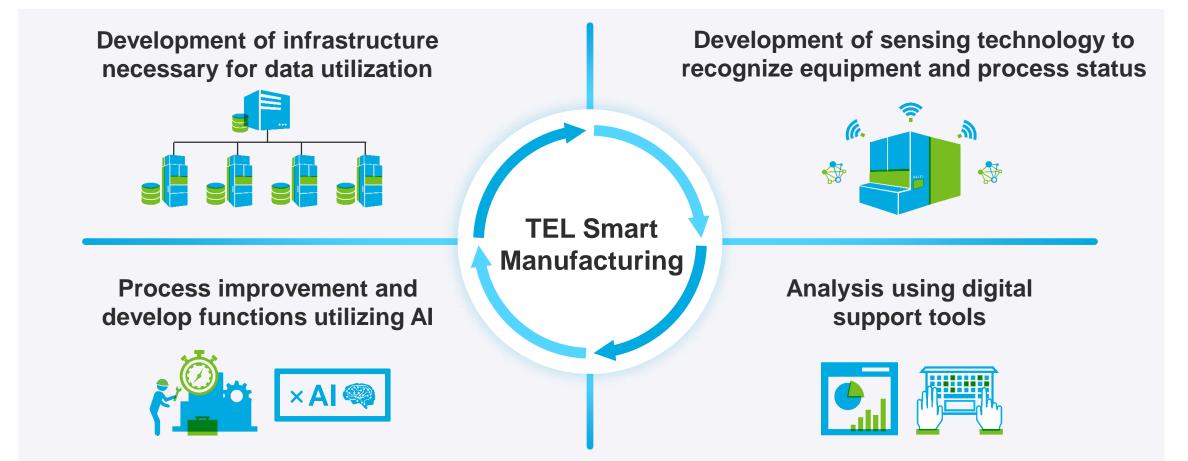


### Business Opportunities and Focus Areas by FY2025

	Logic	DRAM	NAND
Requirements for devices	Low power • high-speed CPU	High-speed Working Memory (DDR5)	High-capacity storage
Technological changes	<ul> <li>GAA Nanosheet</li> <li>Backside PDN</li> </ul>	<ul> <li>EUV</li> <li>HKMG CMOS Peripheral</li> </ul>	<ul> <li>Multi-layer stacking</li> <li>Multi-tier stacking</li> <li>Peripheral Bonding</li> <li>Introduction of new materials for memory cells</li> </ul>
Business opportunities	<ul> <li>Selective Etch</li> <li>Deposition with new materials</li> <li>Supercritical cleaning</li> <li>Bonding/ Laser Edge Trimming</li> </ul>	<ul> <li>Coater/Developer for EUV</li> <li>Deposition with new materials</li> <li>Supercritical cleaning</li> </ul>	<ul> <li>HARC Etch</li> <li>Wet Etch, New Drying technology</li> <li>New low-resistance metal</li> <li>Bonding</li> <li>Wafer warpage suppression technology</li> </ul>

Growth opportunities for our business are ever-expanding

### **Further Expansion of Field Solutions Business**



Opportunities are expanding, including for IoT, telecommunications, Metaverse, and Green. Driving DX to maximize equipment performance and improve productivity Medium-term Management Plan

Financial Targets (~FY2027)			
Net sales	≥ 3 trillion yen		
OP margin	≥ 35%		
ROE	≥ 30%		

### FY2023 R&D Expenses, Capex Plan

- R&D Expenses ¥190.0B
  - Continue investing based on focus areas and sustainable growth
- Capex ¥75.0B
  - Actively invest in advanced technologies R&D and to meet increasing production
- Depreciation ¥46.0B

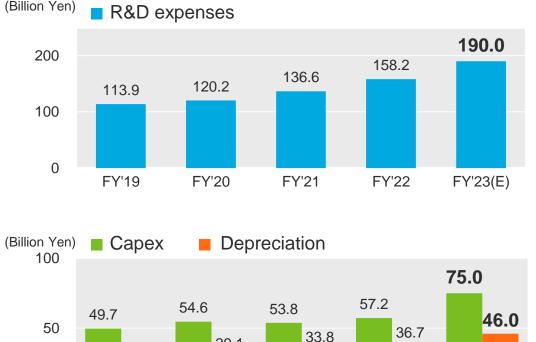
(Coater/Developers, Surface preparation systems)

New development building

Koshi-city, Kumamoto Prefecture: approx. ¥30.0B construction cost (Completion scheduled for fall 2024)

New development building (Etch systems)

Taiwa-cho, Miyagi Prefecture: approx. ¥47.0B construction cost (Completion scheduled for spring 2025)

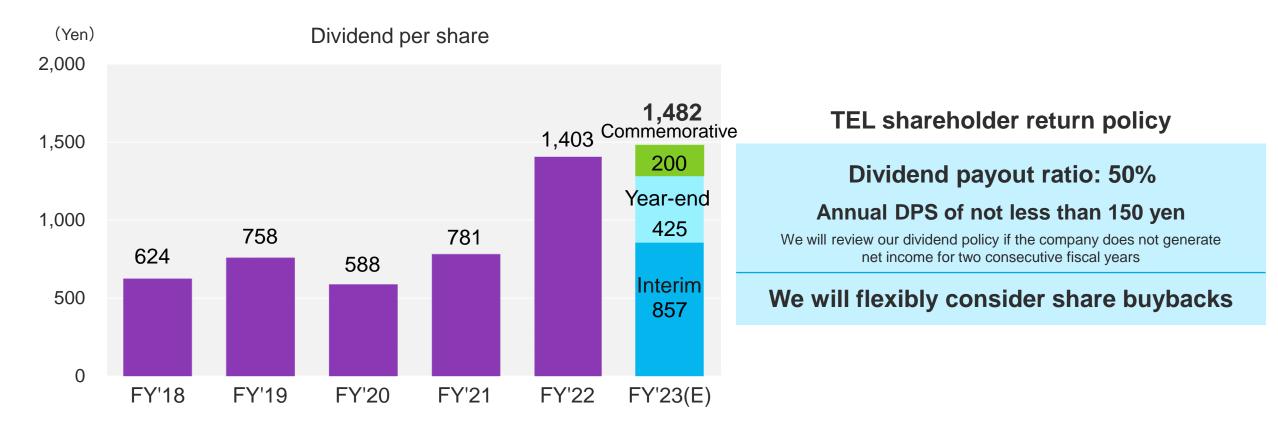




To improve production efficiency for further growth, R&D expenses are expected to exceed 1 trillion yen and CAPEX 400 billion yen over the next 5 years

CORP IR / November 10, 2022

#### FY2023 Dividend Forecast



Expect to pay annual DPS of 1,482 yen, including the 60<sup>th</sup> anniversary commemorative dividend of 200 yen



