**Business Overview** and Financial Highlights

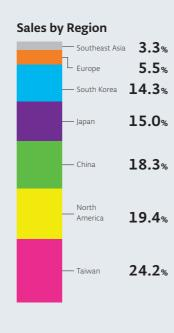
■ Business Overview and Financial Highlights

### **Business Overview and Financial Highlights**

## **Semiconductor Production Equipment**

- Coater/Developer
- Cleaning System
- Etch System
- Wafer Prober
- Deposition System

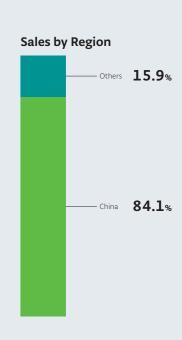
Semiconductor devices are broadly used in mobile devices, such as smartphones and tablets, as well as the data centers that are indispensable for the processing of big data. With the adoption of IoT, AI and 5G, as well as the growing use of remote work arrangements, distance learning and remote medicine, the semiconductor market is expected to expand. Tokyo Electron provides a wide range of semiconductor production equipment used to manufacture such semiconductors along with reliable technical support and service. The main categories of our product lineup are coater/developers, etch systems, deposition systems and cleaning systems used in wafer processing as well as wafer probers used in the wafer testing process. In addition, we also offer such products as wafer bonders/ debonders used in advanced packaging processes.



# **FPD Production Equipment**

- FPD Coater/Developer
- FPD Etch/Ash System
- Inkjet Printing System for Manufacturing OLED Display

Flat panel displays (FPDs) are an essential part of everyday life, employed in such products as TVs, smartphones and tablets. Going forward, applications for FPDs are expected to expand even further with the adoption of flexible displays and higher resolution OLED displays. Tokyo Electron supplies coater/developers and etch/ash systems for manufacturing FPDs along with solid technical support and service. We also offer inkjet printing systems for manufacturing OLED displays to take advantage of the expanding OLED display market.







Tactras™



Plasma Etch System





**ALD System** 



**Deposition System** 



Single Wafer

Cleaning System





Wafer Prober

Precio™ XL



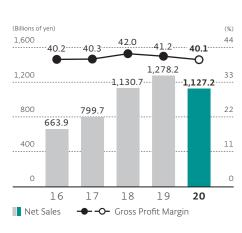
FPD Coater/Developer





Cash Dividends per Share

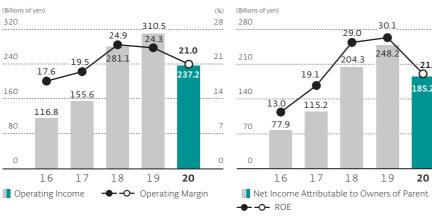
## **Net Sales and Gross Profit Margin**



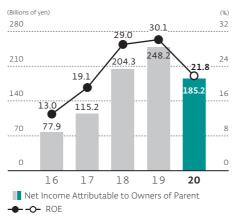
### Operating Income and **Operating Margin**

240

160



### **Net Income Attributable to Owners** of Parent and ROE



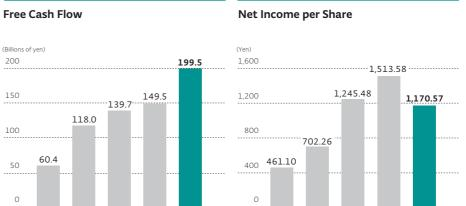
Free cash flow = Cash flows from operating activities + Cash flows from investing activities (excluding changes in short-term investments)

19

18

16

17



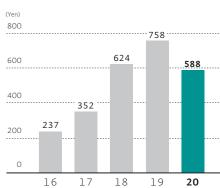
16

17

18

19

20



Such amounts as of and for the years ended March 31, 2017 and onward, including year-on-year differences, are truncated at the nearest unit. Accordingly, totals for the years ended March 31, 2017 and onward do not necessarily agree with the sum of the corresponding individual amounts.